


# Cree® XLamp® MK-R LEDs



### PRODUCT DESCRIPTION

Built on Cree's revolutionary SC3 Technology™ platform, the XLamp MK-R LED brings new levels of price performance directional and to **LED** arrays, enabling lighting manufacturers to create the next generation of high-lumen indoor and outdoor LED lighting systems. In single-LED systems, the XLamp MK-R, with EasyWhite<sup>™</sup> color binning, provides the LED industry's tightest unit-to-unit color consistency. For systems using multiple LEDs, the MK-R enables manufacturers to use fewer LEDs while maintaining light output and color consistency, which translates to lower system cost.

The XLamp MK-R is optimized for directional lighting applications and is a welcome addition to applications requiring high lumen output, a compact optical source and a broad palette of color temperature and CRI evalues.

### **FEATURES**

- Available in ANSI white bins as well as 4-step and 2-step EasyWhite bins at 2700 K, 3000 K, 3500 K, 4000 K, 4500 K and 5000 K CCT
- Maximum drive current: 1250 mA
- Low thermal resistance:
   1.7 °C/W
- Maximum junction temperature: 150 °C
- Binned at 85 °C
- Viewing angle: 120°
- Available in cool white, 70-, 80and 90-CRI minimums
- Unlimited floor life at
   ≤ 30 °C/85% RH
- Reflow solderable JEDEC J-STD-020C
- Electrically neutral thermal path
- UL-recognized component (E349212)



### **TABLE OF CONTENTS**

Characteristics 2
Flux Characteristics, Standard
Order Codes and Bins 2
Standard Order Codes and Bins 3
Relative Spectral Power
Distribution 4
Relative Flux vs. Junction
Temperature 4
Electrical Characteristics 5
Thermal Design5
Relative Flux vs. Current 6
Relative Chromaticity vs. Current 6
Relative Chromaticity vs.
Temperature 7
Typical Spatial Distribution 7
Performance Groups - Brightness 8
Performance Groups -
Chromaticity 9
Cree EasyWhite Bins Plotted on the
1931 CIE Color Space12
Cree ANSI White Bins Plotted on
the 1931 CIE Color Space13
Bin and Order Code Formats14
Reflow Soldering Characteristics $\dots 15$
Notes16
Mechanical Dimensions17
Tape and Reel18
Packaging19



### **CHARACTERISTICS**

Characteristics	Unit	Minimum	Typical	Maximum
Thermal resistance, junction to solder point	°C/W		1.7	
Viewing angle - full width half maximum (FWHM)	degrees		120	
Temperature coefficient of voltage	mV/°C		-7	
ESD classification (HBM per Mil-Std-883D)			Class 2	
DC forward current	mA			1250
Reverse voltage	V			-5
Forward voltage (@ 700 mA, 85 °C)	V		11.7	14
LED junction temperature	°C			150

# FLUX CHARACTERISTICS, STANDARD ORDER CODES AND BINS ( $I_F = 700 \text{ mA}$ , $T_J = 85 \text{ °C}$ )

The following tables provide order codes for XLamp MK-R EasyWhite LEDs. For a complete description of the order code nomenclature, please reference Bin and Order Code Formats (page 14).

Color	сст	Min.	Base Order Codes Min. Luminous Flux @ 700 mA		2-	2-Step Order Code		4-Step Order Code		
COIOI	Range	Group	Flux (lm) @ 85°C	Flux (lm) @ 25 °C*	Chromaticity Region		Chromaticity Region			
	5000 K	H2	900	1044	50H	MKRAWT-00-0000-0D0HH250H	50F	MKRAWT-00-0000-0D0HH250F		
	5000 K	G4	840	974	эин	MKRAWT-00-0000-0D0HG450H		MKRAWT-00-0000-0D0HG450F		
	4500 K	H2	900	1044	45H	MKRAWT-00-0000-0D0HH245H	455	MKRAWT-00-0000-0D0HH245F		
	4300 K	G4	840	974	4311	MKRAWT-00-0000-0D0HG445H	45F	MKRAWT-00-0000-0D0HG445F		
	4000 K	H2	900	1044	40H	MKRAWT-00-0000-0D0HH240H	40F	MKRAWT-00-0000-0D0HH240F		
80-CRI	4000 K	G4	840	974	4011	MKRAWT-00-0000-0D0HG440H	401	MKRAWT-00-0000-0D0HG440F		
EasyWhite	3500 K	H2	900	1044	35H	MKRAWT-00-0000-0D0HH235H	35F	MKRAWT-00-0000-0D0HH235F		
	3300 K	G4	840	974	3311	MKRAWT-00-0000-0D0HG435H		MKRAWT-00-0000-0D0HG435F		
	3000 K	G4	840	974	30H	MKRAWT-00-0000-0D0HG430H	30F	MKRAWT-00-0000-0D0HG430F		
	3000 K	G2	780	905	3011	MKRAWT-00-0000-0D0HG230H	301	MKRAWT-00-0000-0D0HG230F		
	2700 K	G2	780	905	27H	MKRAWT-00-0000-0D0HG227H	27F	MKRAWT-00-0000-0D0HG227F		
	2700 K	F4	730	847	2711	MKRAWT-00-0000-0D0HF427H	271	MKRAWT-00-0000-0D0HF427F		
	3000 K	E4	635	737	30H	MKRAWT-00-0000-0D0UE430H	30F	MKRAWT-00-0000-0D0UE430F		
90-CRI	3000 K	E2	590	684	3011	MKRAWT-00-0000-0D0UE230H	301	MKRAWT-00-0000-0D0UE230F		
EasyWhite	2700 K	E2	590	684	27H	MKRAWT-00-0000-0D0UE227H	27F	MKRAWT-00-0000-0D0UE227F		
2	2700 K	D4	550	638	2/11	MKRAWT-00-0000-0D0UD427H	2/1	MKRAWT-00-0000-0D0UD427F		

### Notes:

- Cree maintains a tolerance of  $\pm$  7% on flux and power measurements,  $\pm$  0.005 on chromaticity (CCx, CCy) measurements and  $\pm$  2 on CRI measurements.
- Minimum CRI for 80-CRI White is 80.
- Minimum CRI for 90-CRI White is 90.
- \* Flux values @ 25 °C are calculated and for reference only.



# STANDARD ORDER CODES AND BINS, ANSI WHITE ( $I_F = 700 \text{ mA}, T_J = 85 \text{ °C}$ )

					XLamp	MK-R Standard ANSI Kit Codes		
Chro	omaticity		um Lumii 1) @ 700	nous Flux mA**		Order	Codes	
Kit	сст	Flux Flux Code (lm)@ (lm)@ 85 °C 25 °C*			65 CRI Typical	70 CRI Minimum	80 CRI Minimum	90 CRI Minimum
					AN	SI White (2700 K - 8300 K)	,	
		J2	1040	1206	MKRAWT-00-0000-0D00J2051			
51	6200 K	H4	970	1125	MKRAWT-00-0000-0D00H4051	MKRAWT-00-0000-0D0BH4051		
		H2	900	1044		MKRAWT-00-0000-0D0BH2051		
		J2	1040	1206	MKRAWT-00-0000-0D00J20E1			
E1	6500 K	H4	970	1125	MKRAWT-00-0000-0D00H40E1	MKRAWT-00-0000-0D0BH40E1		
		H2	900	1044		MKRAWT-00-0000-0D0BH20E1		
		J2	1040	1206	MKRAWT-00-0000-0D00J20E2			
E2	5700 K	H4	970	1125	MKRAWT-00-0000-0D00H40E2	MKRAWT-00-0000-0D0BH40E2		
		H2	900	1044		MKRAWT-00-0000-0D0BH20E2		
		H4	970	1125	MKRAWT-00-0000-0D00H40E3	MKRAWT-00-0000-0D0BH40E3		
E3	5000 K	H2	900	1044	MKRAWT-00-0000-0D00H20E3	MKRAWT-00-0000-0D0BH20E3	MKRAWT-00-0000-0D0HH20E3	
		G4	840	974			MKRAWT-00-0000-0D0HG40E3	
		H4	970	1125	MKRAWT-00-0000-0D00H40E4	MKRAWT-00-0000-0D0BH40E4		
E4	4500 K	H2	900	1044	MKRAWT-00-0000-0D00H20E4	MKRAWT-00-0000-0D0BH20E4	MKRAWT-00-0000-0D0HH20E4	
		G4	840	974			MKRAWT-00-0000-0D0HG40E4	
E5	4000 K	H2	900	1044	MKRAWT-00-0000-0D00H20E5	MKRAWT-00-0000-0D0BH20E5	MKRAWT-00-0000-0D0HH20E5	
LJ	4000 K	G4	840	974	MKRAWT-00-0000-0D00G40E5	MKRAWT-00-0000-0D0BG40E5	MKRAWT-00-0000-0D0HG40E5	
E6	3500 K	H2	900	1044		MKRAWT-00-0000-0D0BH20E6	MKRAWT-00-0000-0D0HH20E6	
	3300 K	G4	840	974		MKRAWT-00-0000-0D0BG40E6	MKRAWT-00-0000-0D0HG40E6	
		G4	840	974			MKRAWT-00-0000-0D0HG40E7	
		G2	780	905			MKRAWT-00-0000-0D0HG20E7	
E7	3000 K	F4	730	847				
L/	3000 K	F2	680	789				
		E4	635	737				MKRAWT-00-0000-0D0UE40E7
		E2	590	684				MKRAWT-00-0000-0D0UE20E7
		G2	780	905			MKRAWT-00-0000-0D0HG20E8	
		F4	730	847			MKRAWT-00-0000-0D0HF40E8	
E8	2700 K	F2	680	789				
LU	2700 K	E4	635	737				
		E2	590	684				MKRAWT-00-0000-0D0UE20E8
		D4	550	638				MKRAWT-00-0000-0D0UD40E8

<sup>\*\*</sup> Cree XLamp MK-R order codes specify only a minimum flux bin and not a maximum. Cree may ship reels in flux bins higher than the minimum specified by the order code without advance notice. Shipments will always adhere to the chromaticity restrictions specified by the order code.

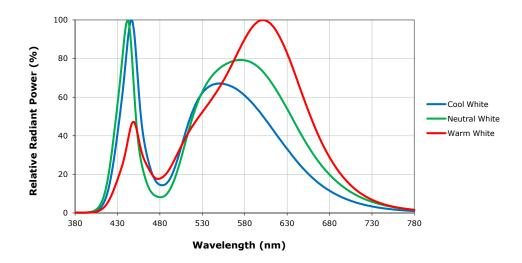
<sup>\*</sup> Flux values @ 25 °C are calculated and for reference only.

<sup>•</sup> For information on chromaticity bins contained in the kits listed above, please reference the Performance Groups - Chromaticity section starting on page 8.

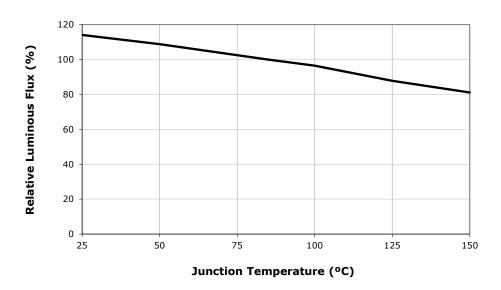
Minimum CRI for 70-CRI White is 70.



### **RELATIVE SPECTRAL POWER DISTRIBUTION**

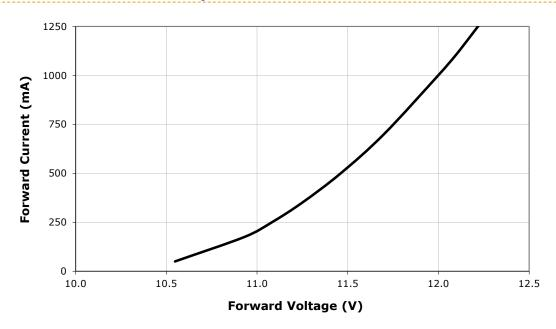


# RELATIVE FLUX VS. JUNCTION TEMPERATURE ( $I_F = 700 \text{ mA}$ )



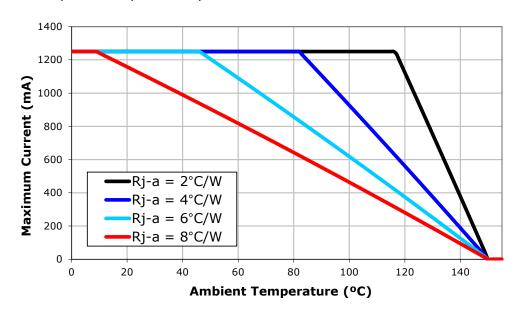


# **ELECTRICAL CHARACTERISTICS (T<sub>1</sub> = 85 °C)**



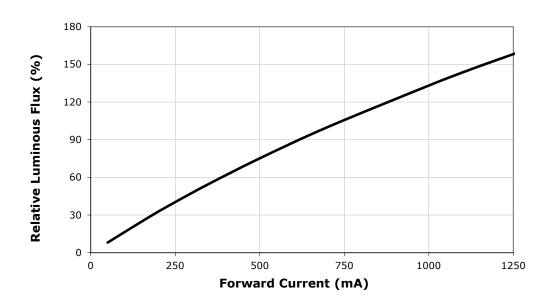
### **THERMAL DESIGN**

The maximum forward current is determined by the thermal resistance between the LED junction and ambient. It is crucial for the end product to be designed in a manner that minimizes the thermal resistance from the solder point to ambient in order to optimize lamp life and optical characteristics.

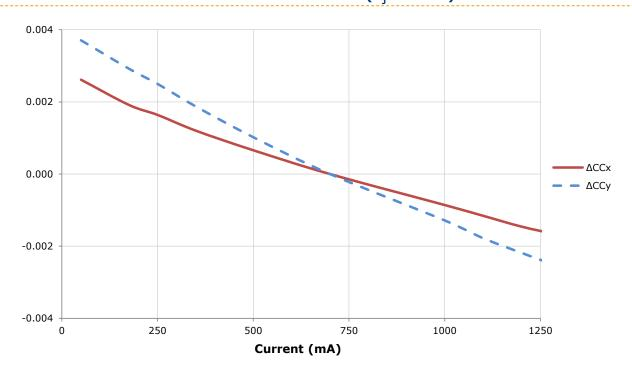




# RELATIVE FLUX VS. CURRENT ( $T_1 = 85 \, ^{\circ}$ C)

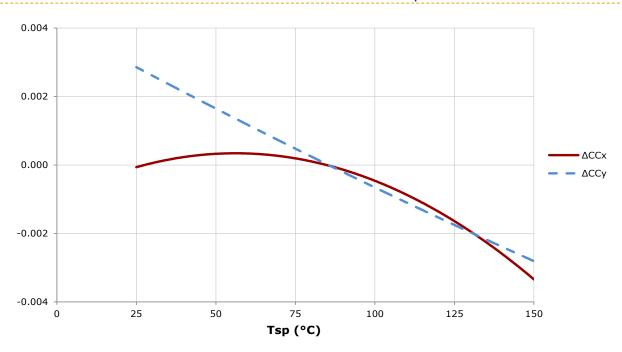


# RELATIVE CHROMATICITY VS. CURRENT - WARM WHITE $(T_1 = 85 \text{ }^{\circ}\text{C})$

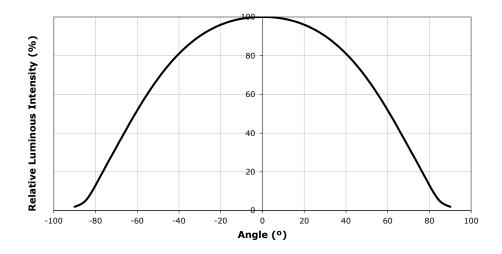




# RELATIVE CHROMATICITY VS. TEMPERATURE - WARM WHITE ( $I_F = 700 \text{ mA}$ )



# TYPICAL SPATIAL DISTRIBUTION





# PERFORMANCE GROUPS - BRIGHTNESS ( $I_F = 700 \text{ mA}, T_J = 85 \text{ °C}$ )

XLamp MK-R LEDs are tested for luminous flux and placed into one of the following bins.

Group Code	Min. Luminous Flux @ 700 mA	Max. Luminous Flux @ 700 mA
D2	510	550
D4	550	590
E2	590	635
E4	635	680
F2	680	730
F4	730	780
G2	780	840
G4	840	900
H2	900	970
H4	970	1040
J2	1040	1120
J4	1120	1200
K2	1200	1290



# PERFORMANCE GROUPS - CHROMATICITY (T<sub>J</sub> = 85 °C)

XLamp MK-R LEDs are tested for chromaticity and placed into one of the regions defined by the following bounding coordinates.

EasyWhi	te Color Ter	nperatures	– 4-Step
Code	ССТ	х	У
		0.3407	0.3459
50F	5000 K	0.3415	0.3586
SUF	5000 K	0.3499	0.3654
		0.3484	0.3521
		0.3674	0.3772
45F	4500 K	0.3582	0.3710
451	4300 K	0.3562	0.3573
		0.3642	0.3625
		0.3744	0.3685
40F	4000 K	0.3782	0.3837
401		0.3912	0.3917
		0.3863	0.3758
		0.3981	0.3800
35F	3500 K	0.4040	0.3966
221	3300 K	0.4186	0.4037
		0.4116	0.3865
		0.4242	0.3919
30F	3000 K	0.4322	0.4096
301	3000 K	0.4449	0.4141
		0.4359	0.3960
		0.4475	0.3994
27F	2700 //	0.4573	0.4178
2/F	2700 K	0.4695	0.4207
		0.4589	0.4021

EasyWhi	te Color Ter	nperatures	– 2-Step
Code	ССТ	x	У
		0.3429	0.3507
FOLL	5000 K	0.3434	0.3571
50H	5000 K	0.3475	0.3604
		0.3469	0.3539
		0.3643	0.3720
45H	4500 K	0.3597	0.3689
45П	4500 K	0.3587	0.3620
		0.3628	0.3647
		0.3784	0.3741
40H	4000 K	0.3804	0.3818
4UH		0.3867	0.3857
		0.3844	0.3778
		0.4030	0.3857
35H	3500 K	0.4061	0.3941
3311	3300 K	0.4132	0.3976
		0.4099	0.3890
		0.4291	0.3973
30H	3000 K	0.4333	0.4062
эип	3000 K	0.4395	0.4084
		0.4351	0.3994
		0.4528	0.4046
27H	2700 K	0.4578	0.4138
2/H	2700 K	0.4638	0.4152
		0.4586	0.4060



# PERFORMANCE GROUPS - CHROMATICITY (T<sub>1</sub> = 85 °C) - CONTINUED

	ANSI White Bins												
Code	ССТ	Bin Code	x	у	Bin Code	x	у	Bin Code	x	у	Bin Code	х	у
			0.2920	0.3060		0.2950	0.2970		0.3048	0.3207		0.3068	0.3113
		0A0	0.2984	0.3133	0R0	0.3009	0.3042	1A0	0.3130	0.3290	1R0	0.3144	0.3186
		UAU	0.3009	0.3042	UKU	0.3037	0.2937	IAU	0.3144	0.3186	IKU	0.3161	0.3059
			0.2950	0.2970		0.2980	0.2880	0.3068	0.3113		0.3093	0.2993	
			0.2895	0.3135	0S0	0.2870	0.3210		0.3028	0.3304		0.3005	0.3415
		0B0	0.2962	0.3220		0.2937	0.3312	1B0	0.3115	0.3391	150	0.3099	0.3509
			0.2984	0.3133	030	0.2962	0.3220		0.3130	0.3290		0.3115	0.3391
051	6200 K		0.2920	0.3060		0.2895	0.3135		0.3048	0.3207		0.3028	0.3304
051	6200 K		0.2962	0.3220		0.2937	0.3312		0.3115	0.3391		0.3099	0.3509
		0C0	0.3028	0.3304	0Т0	0.3005	0.3415	1C0	0.3205	0.3481	1T0	0.3196	0.3602
		000	0.3048	0.3207	010	0.3028	0.3304	100	0.3213	0.3373	110	0.3205	0.3481
			0.2984	0.3133		0.2962	0.3220		0.3130	0.3290		0.3115	0.3391
			0.2984	0.3133		0.3009	0.3042		0.3130	0.3290		0.3144	0.3186
		0D0 0.3048 0.3207 0U0 0.3068 0.3113 0.3093	0.3048	0.3207	0110	0.3068	0.3113	450	0.3213	0.3373	4110	0.3221	0.3261
			0.3093	0.2993	1D0	0.3221	0.3261	1U0	0.3231	0.3120			
			0.3009	0.3042		0.3037	0.2937		0.3144	0.3186		0.3161	0.3059

	ANSI White Bins												
Code	сст	Bin Code	х	у	Bin Code	х	У	Bin Code	х	у			
			0.3215	0.3350		0.3222	0.3243		.3371	.3490			
		2A0	0.3290	0.3417	2R0	0.3290	0.3300	3A0	.3451	.3554			
		ZAU	0.3290	0.3300	ZKU	0.3290	0.3180	SAU	.3440	.3427			
			0.3222	0.3243		0.3231	0.3120		.3366	.3369			
			0.3207	0.3462		0.3196	0.3602		.3376	.3616			
		2B0	0.3290	0.3538	2S0	0.3290	0.3690	3B0	.3463	.3687			
		250	0.3290	0.3417		0.3290	0.3538		.3451	.3554			
0.51	6300 K		0.3215	0.3350		0.3207	0.3462		.3371	.3490			
051	6200 K		0.3290	0.3538		0.3290	0.3690		.3463	.3687			
		2C0	0.3376	0.3616	2T0	0.3381	0.3762	3C0	.3551	.3760			
		200	0.3371	0.3490	210	0.3376	0.3616	300	.3533	.3620			
			0.3290	0.3417		0.3290	0.3538		.3451	.3554			
			0.3290	0.3417		0.3290	0.3300		.3451	.3554			
		200	0.3371	0.3490	2110	0.3366	0.3369	200	.3533	.3620			
		2D0	0.3366	0.3369	2U0	0.3361	0.3245	3D0	.3515	.3487			
			0.3290	0.3300		0.3290	0.3180		.3440	.3427			



# PERFORMANCE GROUPS - CHROMATICITY (T<sub>1</sub> = 85 °C) - CONTINUED

	ANSI White Bins									
Code	ССТ	Bin Code	х	у						
			0.3048	0.3207						
		1A0	0.3130	0.3290						
		IAU	0.3144	0.3186						
			0.3068	0.3113						
			0.3028	0.3304						
		1B0	0.3115	0.3391						
			0.3130	0.3290						
0E1		6500 K	6500 K	6500 K	CE00 K	CE00 I/	6500.14	6500 K	0.3048	0.3207
UEI	6500 K	100	0.3115	0.3391						
			0.3205	0.3481						
		100	0.3213	0.3373						
			0.3130	0.3290						
			0.3130	0.3290						
		1D0	0.3213	0.3373						
		100	0.3221	0.3261						
			0.3144	0.3186						

	ANSI White Bins									
Code	ССТ	Bin Code	x	У						
			0.3215	0.3350						
		2A0	0.3290	0.3417						
		ZAU	0.3290	0.3300						
			0.3222	0.3243						
			0.3207	0.3462						
		2B0	0.3290	0.3538						
			0.3290	0.3417						
0E2			0.3215	0.3350						
UE2	5700 K		0.3290	0.3538						
		2C0	0.3376	0.3616						
		200	0.3371	0.3490						
			0.3290	0.3417						
			0.3290	0.3417						
		200	0.3371	0.3490						
		2D0	0.3366	0.3369						
			0.3290	0.3300						

ANGE WILL D											
	ANSI White Bins										
Code	ССТ	Bin Code	x	У							
			.3371	.3490							
		3A0	.3451	.3554							
		SAU	.3440	.3427							
			.3366	.3369							
	E000 K		.3376	.3616							
		3B0	.3463	.3687							
			.3451	.3554							
0E3			.3371	.3490							
UE3	5000 K		.3463	.3687							
		3C0	.3551	.3760							
		300	.3533	.3620							
			.3451	.3554							
			.3451	.3554							
		200	.3533	.3620							
		3D0	.3515	.3487							
			.3440	.3427							

ANSI White Bins					
Code	ССТ	Bin Code	x	У	
			.3530	.3597	
		4A0	.3615	.3659	
			.3521		
			.3512	.3465	
		.3548	.3736		
	4500 K	4B0	.3641	.3804	
		480	.3615	.3659	
054			.3530	.3597	
0E4		.3641 .3736	.3641	.3804	
			.3874		
			.3722		
			.3615	.3597 .3659 .3521 .3465 .3736 .3804 .3659 .3597 .3804	
			.3668		
				.3771	.4034
		4D0	.3736	.3874	
			.3641	.3804	

ANSI White Bins					
Code	ССТ	Bin Code	х	У	
			.3670	.3578	
			.3702	.3722	
		SAU	.3825	.3798	
			.3783	.3646	
			.3702	.3722	
	4000 K	5B0	.3736	.3874	
			.3869	.3958	
055		4000.1/		.3825	.3798
0E5		5C0	.3825	.3798	
			.3869	.3958	
			.4006	.4044	
			3702 .372 .3825 .379 .3783 .364 .3702 .372 .3702 .372 .3702 .372 .3736 .387 .3869 .395 .3825 .379 .3825 .379 .3869 .395 .4006 .404 .3950 .387 .3783 .364 .3825 .379 .3783 .364 .3825 .379 .3950 .387	.3875	
			.3783	.3646	
			FDO	.3825	.3798
		300	.3950	.3875	
			.3898	.3716	

ANSI White Bins				
Code	ССТ	Bin Code	x	У
		6A0	.3889	.3690
			.3941	.3848
		OAU	.4080 .3916	.3916
		.4017	.3751	
			.3941	.3848
		6B0	.3996	.4015
	3500 K		.4146	.3916 .3751 .3848 .4015 .4089 .3916 .3916 .4089 .4165 .3984
056			.4080	
0E6			.4080	.3916
		6C0	.4146	.4089
		000	.4299	.4165
		.42	.4221	.3984
			.4017	.3751
		600	.4080	.3916
		6D0	.4221	.3984
			.4147	.3814

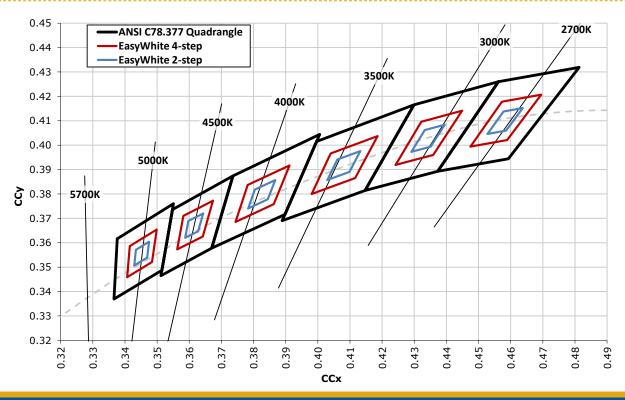


# PERFORMANCE GROUPS - CHROMATICITY (T<sub>1</sub> = 85 °C) - CONTINUED

ANSI White Bins					
Code	ССТ	Bin Code	x	У	
			.4147	.3814	
			7A0	.4221	.3984
		.4342 .4259 .4221	.4342	.4028	
			.3853		
			.4221	.3984	
	3000 K		7B0	.4299	.4165
		750	.4430	.4212	
0E7			.4342	.4028	
UE7		.4342 .4430	.4342	.4028	
			.4212		
		700	.4221 .398 .4299 .416 .4430 .421 .4342 .402 .4342 .402 .4430 .421 .4562 .426 .4465 .407 .4259 .385 .4342 .402	.4260	
			.4465	.4071	
			.4259	.3853	
			.4342	.4028	
		7D0	.4465	.4071	
			.4373	.3893	

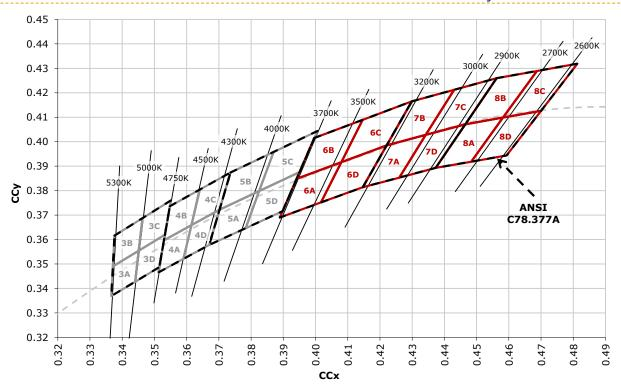
ANSI White Bins					
Code	ССТ	Bin Code	x	У	
			.4373	.3893	
		8A0	.4465	.4071	
			.4582	.4099	
			.4483	.3919	
			.4465	.4071	
	2700 K		8B0	.4562	.4260
		880	.4687	.4289	
0E8			.4582	.4099	
UEO		2700 K		.4582	.4099
		.4687 .4813	.4687	.4289	
			.4319		
			.4700	.4126	
			.4483	.3919	
		900	.4582	.4099	
		8D0	.4700	.4126	
			.4593	.3944	

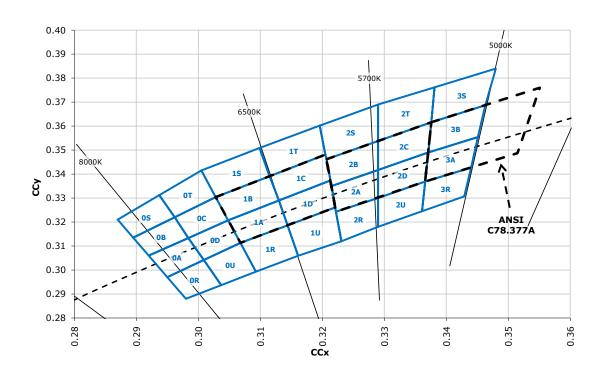
# CREE EASYWHITE BINS PLOTTED ON THE 1931 CIE COLOR SPACE $(T_1 = 85 \text{ °C})$





# CREE ANSI WHITE BINS PLOTTED ON THE 1931 CIE COLOR SPACE (T, = 85 °C)

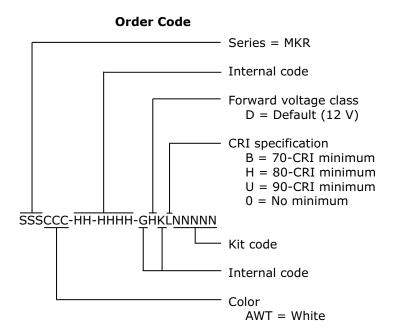


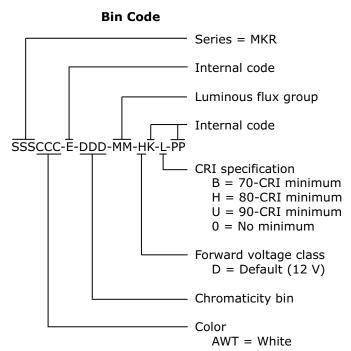




### **BIN AND ORDER CODE FORMATS**

Bin codes and order codes are configured as follows.



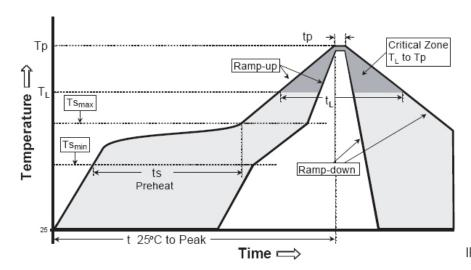




### **REFLOW SOLDERING CHARACTERISTICS**

In testing, Cree has found XLamp MK-R LEDs to be compatible with JEDEC J-STD-020C, using the parameters listed below. As a general guideline, Cree recommends that users follow the recommended soldering profile provided by the manufacturer of solder paste used.

Note that this general guideline may not apply to all PCB designs and configurations of reflow soldering equipment.



IPC/JEDEC J-STD-020C

Profile Feature	Lead-Based Solder	Lead-Free Solder
Average Ramp-Up Rate (Ts <sub>max</sub> to Tp)	3 °C/second max.	3 °C/second max.
Preheat: Temperature Min (Ts <sub>min</sub> )	100 °C	150 °C
Preheat: Temperature Max (Ts <sub>max</sub> )	150 °C	200 °C
Preheat: Time (ts <sub>min</sub> to ts <sub>max</sub> )	60-120 seconds	60-180 seconds
Time Maintained Above: Temperature (T <sub>L</sub> )	183 °C	217 °C
Time Maintained Above: Time (t <sub>L</sub> )	60-150 seconds	60-150 seconds
Peak/Classification Temperature (Tp)	215 °C	260 °C
Time Within 5 °C of Actual Peak Temperature (tp)	10-30 seconds	20-40 seconds
Ramp-Down Rate	6 °C/second max.	6 °C/second max.
Time 25 °C to Peak Temperature	6 minutes max.	8 minutes max.

Note: All temperatures refer to the topside of the package, measured on the package body surface.



### **NOTES**

# **Lumen Maintenance Projections**

Cree now uses standardized IES LM-80-08 and TM-21-11 methods for collecting long-term data and extrapolating LED lumen maintenance. For information on the specific LM-80 data sets available for this LED, refer to the public LM-80 results document at www.cree.com/xlamp\_app\_notes/LM80\_results.

Please read the XLamp Long-Term Lumen Maintenance application note at www.cree.com/xlamp\_app\_notes/lumen\_maintenance for more details on Cree's lumen maintenance testing and forecasting. Please read the XLamp Thermal Management application note at www.cree.com/xlamp\_app\_notes/thermal\_management for details on how thermal design, ambient temperature, and drive current affect the LED junction temperature.

### **Moisture Sensitivity**

In testing, Cree has found XLamp MK-R LEDs to have unlimited floor life in conditions ≤30 °C/85% relative humidity (RH). Moisture testing included a 168-hour soak at 85 °C/85% RH followed by 3 reflow cycles, with visual and electrical inspections at each stage.

Cree recommends keeping XLamp LEDs in their sealed moisture-barrier packaging until immediately prior to use. Cree also recommends returning any unused LEDS to the resealable moisture-barrier bag and closing the bag immediately after use.

### **UL Recognized Component**

Level 4 enclosure consideration. The LED package or a portion thereof has been investigated as a fire and electrical enclosure per ANSI/UL 8750.

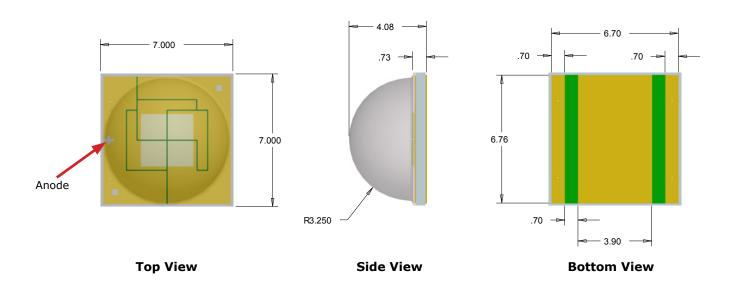
# **Vision Advisory Claim**

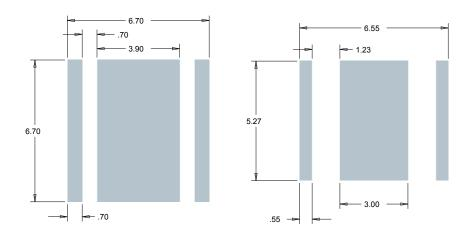
WARNING: Do not look at exposed lamp in operation. Eye injury can result. See the Eye Safety application note at www. cree.com/xlamp app notes/led eye safety.



### **MECHANICAL DIMENSIONS**

All measurements are ±.13 mm unless otherwise indicated.





**Recommended PCB Solder Pad** 

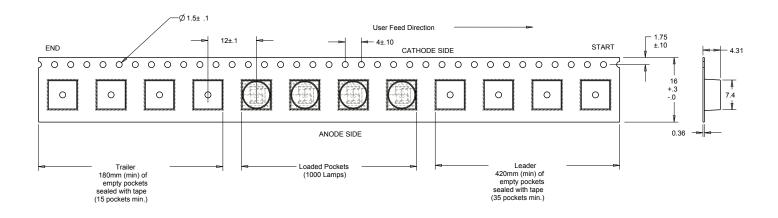
Recommended Stencil Pattern (Shaded Area Is Open)

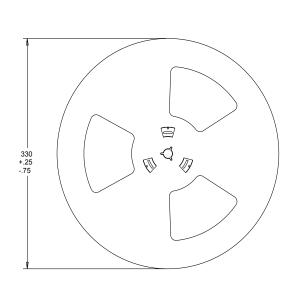


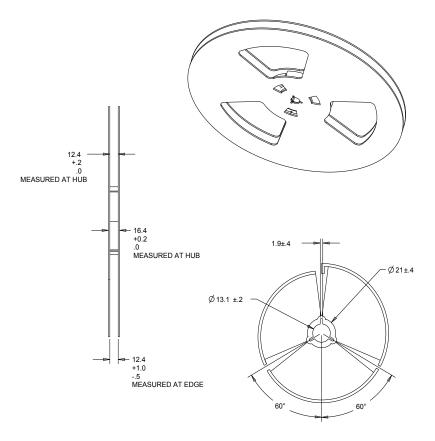
### **TAPE AND REEL**

All Cree carrier tapes conform to EIA-481D, Automated Component Handling Systems Standard.

All dimensions in mm.









### **PACKAGING**

# Label with Cree Bin Code, Qty, Reel ID

# Label with Cree Order Code, Qty, Reel ID, PO # Label with Cree Bin Code, Qty, Reel ID

